


## Integration Platform Aptix™

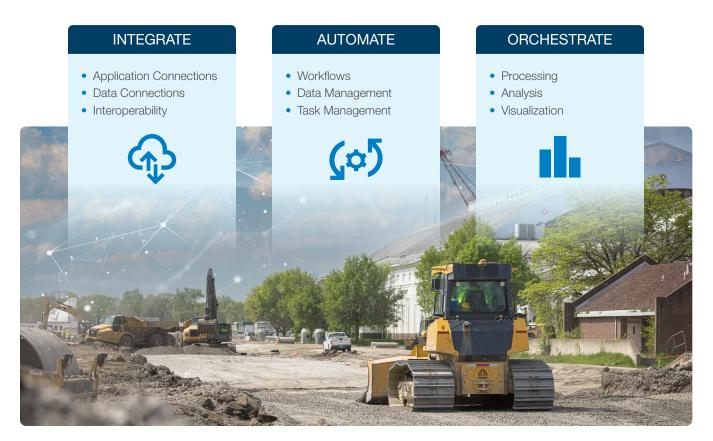


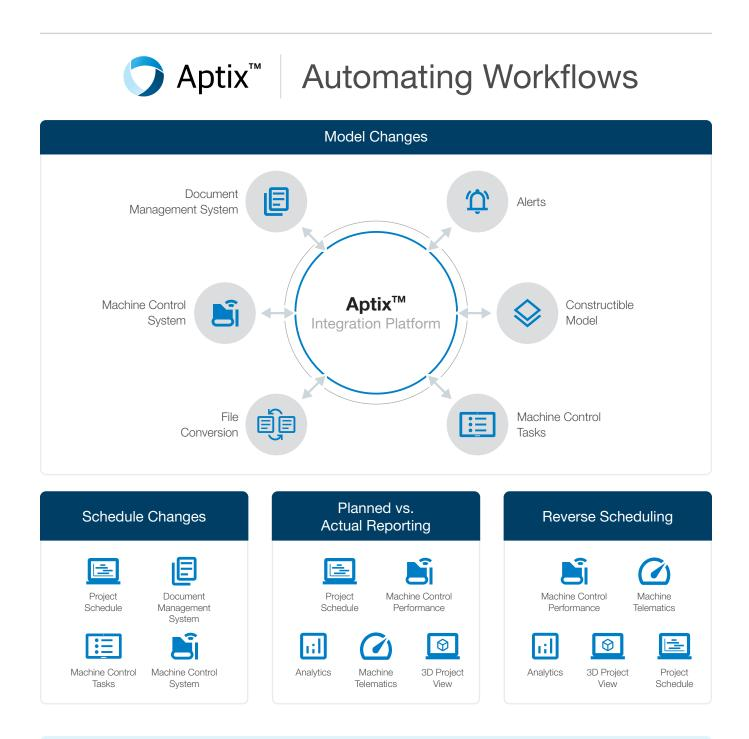
## Aptix saves time and money Automating today's manual processes of managing schedules, models, and telematics

Aptix integrates applications, automates manual tasks into automated workflows and notifications, and orchestrates the project data into insightful visuals and dashboard reports. Connect applications and data to enable project insights that can be shared across the organization and subcontractors. Project teams gain access to real-time data for critical decision making ensuring the as-built is as-planned. Tasks and models are updated automatically on-site and in the office. The Aptix Integration Platform connects the office planning, scheduling, and design phases with site construction and operations. Aptix enables an open flow of data between the office and site.



### How It Works





#### **Aptix Insights**

Gain visibility into actual vs. planned project performance and monitor construction activity. Make critical data-driven project decisions through user-friendly dashboards available on PC, smartphones, and tablets. Project challenges become visible sooner, reducing risks, delays, and cost overruns. Operate more efficiently and profitably with Aptix.

View centralized company and project-centric dashboards by aggregating data from multiple applications, project owners, and subcontractors.



# Improve productivity, minimize rework, and save time and money

Connect project data across products, disciplines, and teams

Optimize data flow between commonly used scheduling, modeling, and telematics applications

Automate productivity reports, minimize potential schedule conflicts, increase visibility on project status, and visibility of risk exposure

A single source of insightful views of project status

Automate distributed model and task change workflows

Automate workflows with data source validation, events, and alerts

#### **Mixed Fleet Asset Tracking**

The Site and Office connection enables telematics data from mixed fleet-connected machines to aggregate into asset-tracking dashboards. Any machine using telematic systems with Topcon Tierra<sup>®</sup> Blend+ is tracked in the Aptix company-wide and project-centric asset dashboard, reporting operator activity, fuel burned, task status, and many other valuable machine-focused data points.



#### Sustainability

- As global emissions regulations impact project performance and awarded bonuses for achieving lower planned emissions, Aptix tracks equipment emissions of CO<sub>2</sub> for mixed equipment fleets in one common dashboard.
- Quickly identify which tasks, operators, and equipment models contribute the most to the overall project CO<sub>2</sub> emissions.





For more information about Aptix, contact us: aptix@topcon.com



Specifications subject to change without notice. Unless identified as a Topcon product, products or brands represented are the property of their respective owners. © 2023 Topcon Corporation. All rights reserved. 7010-2396 A 8/23

www.topconpositioning.com/aptix